

STTH312

Ultrafast recovery - 1200 V diode

Main product characteristics

I _{F(AV)}	3 A
V _{RRM}	1200 V
Tj	175° C
V _F (typ)	1.15 V
t _{rr} (typ)	55 ns

Features and benefits

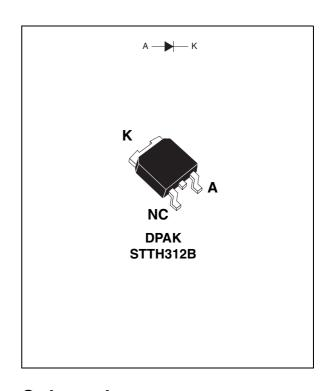
- Ultrafast, soft recovery
- Very low conduction and switching losses
- High frequency and/or high pulsed current operation
- High reverse voltage capability
- High junction temperature

Description

The high quality design of this diode has produced a device with low leakage current, regularly reproducible characteristics and intrinsic ruggedness. These characteristics make it ideal for heavy duty applications that demand long term reliability.

Such demanding applications include industrial power supplies, motor control, and similar mission-critical systems that require rectification and freewheeling. These diodes also fit into auxiliary functions such as snubber, bootstrap, and demagnetization applications.

The improved performance in low leakage current, and therefore thermal runaway guard band, is an immediate competitive advantage for this device.



Order codes

Part Number	Marking
STTH312B	STTH312B
STTH312B-TR	STTH312B

Characteristics STTH312

1 Characteristics

Table 1. Absolute ratings (limiting values at 25° C, unless otherwise specified)

Symbol	Parameter			Value	Unit
V _{RRM}	Repetitive peak reverse voltage	Repetitive peak reverse voltage			V
I _{F(RMS)}	RMS forward current	RMS forward current			Α
I _{F(AV)}	Average forward current, δ = 0.5 T_c = 150° C			3	Α
I _{FRM}	Repetitive peak forward current $t_p = 5 \mu s$, $F = 5 kHz square$		35	Α	
I _{FSM}	Surge non repetitive forward current $t_p = 10 \text{ ms Sinusoidal}$			35	Α
T _{stg}	Storage temperature range			-65 to + 175	°C
T _j	Maximum operating junction temperature			175	°C

Table 2. Thermal parameter

Symbol	Parameter	Value	Unit
R _{th(j-c)} Junction to case		3.8	°C/W

Table 3. Static electrical characteristics

Symbol	Parameter	Test conditions		Min.	Тур	Max.	Unit
I _R ⁽¹⁾	Povorco logizado gurrant	T _j = 25° C	V - V			10	
I 'R` ′	$I_R^{(1)}$ Reverse leakage current $T_j = 125^{\circ} \text{ C}$ $V_R = V_{RRM}$		2	100	μΑ		
		T _j = 25° C				2	
V _F ⁽²⁾	Forward voltage drop	T _j = 125° C	I _F = 3 A		1.20	1.7	V
		T _j = 150° C			1.15	1.65	

^{1.} Pulse test: t_p = 5 ms, δ < 2 %

To evaluate the conduction losses use the following equation: $P = 1.4 \text{ x I}_{F(AV)} + 0.1 \text{ I}_{F}^{2}_{(RMS)}$

^{2.} Pulse test: t_p = 380 μ s, δ < 2 %

STTH312 Characteristics

Table 4. Dynamic characteristics

Symbol	Parameter	Test conditions	Min.	Тур	Max.	Unit
+	Reverse recovery time	$I_F = 1 \text{ A, } dI_F/dt = -50 \text{ A/}\mu\text{s,}$ $V_R = 30 \text{ V, } T_j = 25^{\circ} \text{ C}$			115	ns
t _{rr}	neverse recovery time	$I_F = 1 \text{ A, } dI_F/dt = -100 \text{ A/}\mu\text{s,}$ $V_R = 30 \text{ V, } T_j = 25^{\circ} \text{ C}$		55	80	115
I _{RM}	Reverse recovery current	$I_F = 3 \text{ A}, dI_F/dt = -200 \text{ A/}\mu\text{s},$ $V_R = 600 \text{ V}, T_j = 125^{\circ} \text{ C}$		9.5	14	Α
S	Softness factor	$I_F = 3 \text{ A}, dI_F/dt = -200 \text{ A/}\mu\text{s},$ $V_R = 600 \text{ V}, T_j = 125^{\circ} \text{ C}$		2		
t _{fr}	Forward recovery time	$I_F = 3 \text{ A}$ $dI_F/dt = 50 \text{ A/}\mu\text{s}$ $V_{FR} = 1.5 \text{ x } V_{Fmax}, T_j = 25^{\circ} \text{ C}$			350	ns
V _{FP}	Forward recovery voltage	$I_F = 3 \text{ A, } dI_F/dt = 50 \text{ A/}\mu\text{s,}$ $T_j = 25^{\circ} \text{ C}$		12		٧

Figure 1. Conduction losses versus average current

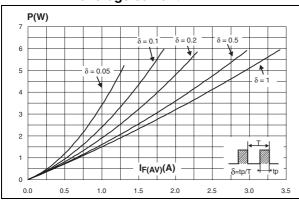


Figure 2. Forward voltage drop versus forward current

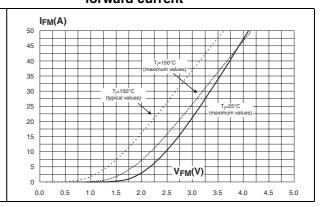


Figure 3. Relative variation of thermal impedance junction to case versus pulse duration

t_p(s)

1.E-01

1.E-02

 $Z_{th(j-c)}/R_{th(j-c)}$

1.0

0.9

0.8

0.7

0.6

0.5

0.4 0.3 0.2 0.1

0.0 L


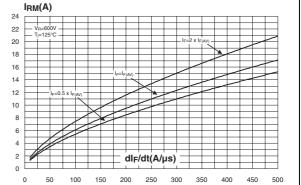


Figure 4. Peak reverse recovery current versus dl_F/dt (typical values)



Characteristics STTH312

Figure 5. Reverse recovery time versus dl_F/dt (typical values)

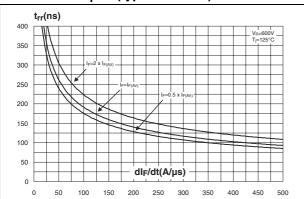


Figure 6. Reverse recovery charges versus dl_F/dt (typical values)

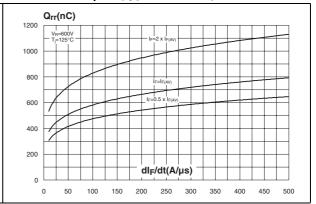
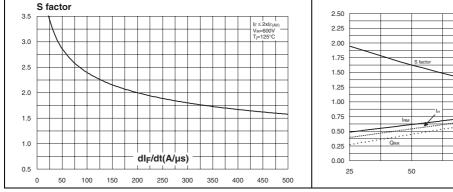
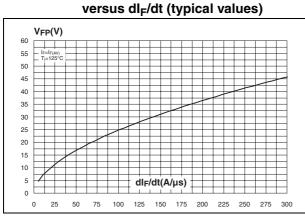


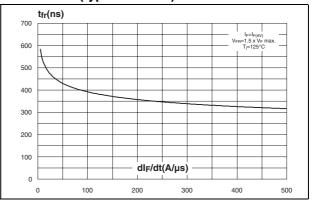
Figure 7. Softness factor versus dl_F/dt (typical values)

Figure 8. Relative variations of dynamic parameters versus junction temperature 2.50 2.25



Transient peak forward voltage Figure 10. Forward recovery time versus dl_F/dt (typical values)





T_j(°C)

75

100

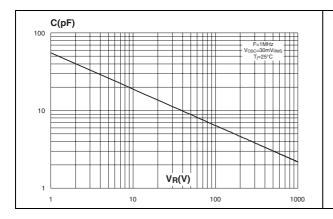
125

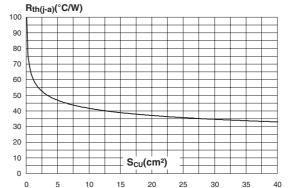
Figure 9.

STTH312 Characteristics

Figure 11. Junction capacitance versus reverse voltage applied (typical values)

Figure 12. Thermal resistance junction to ambient versus copper surface under tab (printed circuit board FR4, e_{cu} = 35 μ m)





2 Package mechanical data

Epoxy meets UL94, V0

Cooling method: by conduction (C)

Table 5. DPAK dimensions

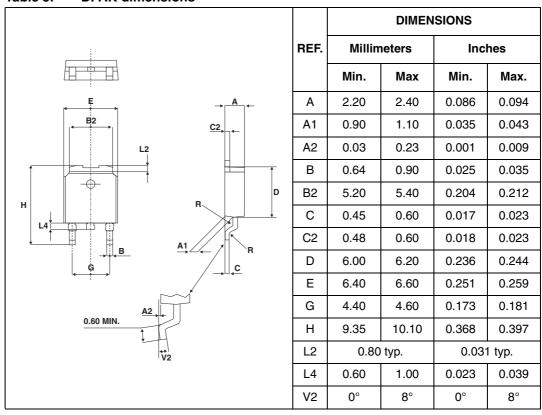
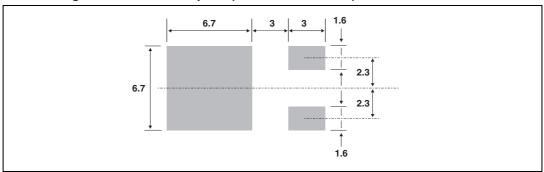


Figure 13. DPAK footprint (dimensions in mm)



In order to meet environmental requirements, ST offers these devices in ECOPACK® packages. These packages have a Lead-free second level interconnect . The category of second level interconnect is marked on the package and on the inner box label, in compliance with JEDEC Standard JESD97. The maximum ratings related to soldering conditions are also marked on the inner box label. ECOPACK is an ST trademark. ECOPACK specifications are available at: www.st.com.

6/8

3 Ordering information

Part Number	Marking	Package	Weight	Base qty	Delivery mode
STTH312B	STTH312B	DPAK	0.30 g	75	Tube
STTH312B-TR	STTH312B	DPAK	0.30 g	2500	Tape & reel

4 Revision history

Date	Revision	Description of Changes
02-Mar-2006	1	First issue.

Please Read Carefully:

Information in this document is provided solely in connection with ST products. STMicroelectronics NV and its subsidiaries ("ST") reserve the right to make changes, corrections, modifications or improvements, to this document, and the products and services described herein at any time, without notice.

All ST products are sold pursuant to ST's terms and conditions of sale.

Purchasers are solely responsible for the choice, selection and use of the ST products and services described herein, and ST assumes no liability whatsoever relating to the choice, selection or use of the ST products and services described herein.

No license, express or implied, by estoppel or otherwise, to any intellectual property rights is granted under this document. If any part of this document refers to any third party products or services it shall not be deemed a license grant by ST for the use of such third party products or services, or any intellectual property contained therein or considered as a warranty covering the use in any manner whatsoever of such third party products or services or any intellectual property contained therein.

UNLESS OTHERWISE SET FORTH IN ST'S TERMS AND CONDITIONS OF SALE ST DISCLAIMS ANY EXPRESS OR IMPLIED WARRANTY WITH RESPECT TO THE USE AND/OR SALE OF ST PRODUCTS INCLUDING WITHOUT LIMITATION IMPLIED WARRANTIES OF MERCHANTABILITY, FITNESS FOR A PARTICULAR PURPOSE (AND THEIR EQUIVALENTS UNDER THE LAWS OF ANY JURISDICTION), OR INFRINGEMENT OF ANY PATENT, COPYRIGHT OR OTHER INTELLECTUAL PROPERTY RIGHT.

UNLESS EXPRESSLY APPROVED IN WRITING BY AN AUTHORIZE REPRESENTATIVE OF ST, ST PRODUCTS ARE NOT DESIGNED, AUTHORIZED OR WARRANTED FOR USE IN MILITARY, AIR CRAFT, SPACE, LIFE SAVING, OR LIFE SUSTAINING APPLICATIONS, NOR IN PRODUCTS OR SYSTEMS, WHERE FAILURE OR MALFUNCTION MAY RESULT IN PERSONAL INJURY, DEATH, OR SEVERE PROPERTY OR ENVIRONMENTAL DAMAGE.

Resale of ST products with provisions different from the statements and/or technical features set forth in this document shall immediately void any warranty granted by ST for the ST product or service described herein and shall not create or extend in any manner whatsoever, any liability of ST.

ST and the ST logo are trademarks or registered trademarks of ST in various countries.

Information in this document supersedes and replaces all information previously supplied.

The ST logo is a registered trademark of STMicroelectronics. All other names are the property of their respective owners.

© 2006 STMicroelectronics - All rights reserved

STMicroelectronics group of companies

Australia - Belgium - Brazil - Canada - China - Czech Republic - Finland - France - Germany - Hong Kong - India - Israel - Italy - Japan - Malaysia - Malta - Morocco - Singapore - Spain - Sweden - Switzerland - United Kingdom - United States of America

www.st.com